To request any additional information please contact us at:

Email: sales@axcelphotonics.com

Phone: (508) 481-9200

Features

power.

• Up to 30W CW output

• High Quality, Reliability, & Performance



Product Specifications

808nm Multi-Mode Laser Diodes 1000µm emitter (25W-30W)

Description:

High brightness, high quality, and high reliability are the

foundation of our multi mode product line. Axcel's 808nm multi mode laser diodes are available with up to 30W of continuous output power from a single 1000 μm chip. Axcel's trademark laser chip design creates un-measurable degradation and long lifetimes that make our chips among the most reliable in the industry today. Axcel's 30W diode was made to replace

0014

Applications

- Solid State Pumping
- Graphics
- Medical/Dental
- Laser Display
- Defense

Packaging options include an industry standard CS-mount. More product options are available upon request. Please view our website for mechanical drawings of our sub-mounts for these specifications.

multiple-emitter arrays and bars, while offering easy fiber coupling and greater brightness.

Our 808m multi mode line serves a broad range of applications including solid state pumping,

Fiber coupled version of our 25W-30W diodes are available!

| | | 2 | 25W Series | | | _ | <u>30W Series</u> | | | |
|-------------------------------------|-----------|-----|------------|-----|-----|---|-------------------|-----|-----|--|
| Parameter | Unit | м | in | Тур | Max | | Min | Тур | Max | |
| Wavelength | nm | 80 | 05 | 808 | 811 | | 805 | 808 | 811 | |
| Spectrum FWHM | nm | | - | 2 | 4 | | - | 2 | 4 | |
| Operating Power (P _o) | w | | - | 25 | - | | - | 30 | - | |
| Operating Current (I _o) | Α | | - | 30 | 33 | | - | 35 | 38 | |
| Operating Voltage (V _o) | v | | - | 2.0 | 2.5 | | - | 2.0 | 2.5 | |
| Lifetime | hour | 40, | 000 | - | - | | 40,000 | - | - | |
| Vertical Far Field | deg, FWHM | 2 | 5 | 35 | 40 | | 25 | 35 | 40 | |
| Parallel Far Field | deg, FWHM | ٤ | B | 10 | 12 | | 8 | 10 | 12 | |
| Threshold (I _{th}) | Α | | - | 4.5 | 5.5 | | - | 4.5 | 5.5 | |
| Slope Efficiency (dP/dI) | W/A | 1. | .0 | 1.2 | - | | 1.0 | 1.2 | - | |
| Storage Temp. | ۰C | -4 | ю | - | 80 | | -40 | - | 80 | |
| Operating Temp. (T _{op}) | ۰C | -2 | 20 | 25 | 50 | | -20 | 25 | 50 | |
| Lead Soldering Temp.(5 sec) | ۰C | - | | - | 250 | | - | - | 250 | |

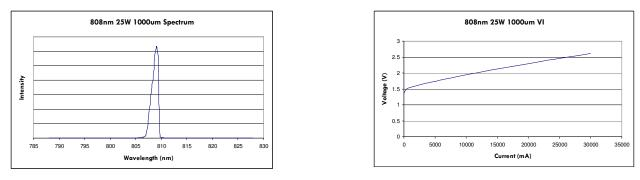
Standard Product Specifications for 808nm Multi-mode Diodes

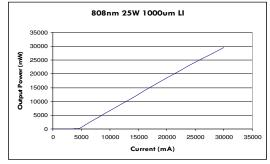
graphics, laser display, medical, dental, industrial, and defense.

Note: 1) Specifications are subject to change without notice.

2) All Axcel Photonics products are TE polarized

808nm Multi-Mode Product Performance Data Graphs





| Determining Your Product number: | MM—WWW—PPPP—XYZ—(custom c | | | |
|---|--|--|--|--|
| | (package)-(wavelength)-(power)-(options) | | | |
| | | | | |

| Package: | | X Option (aperture size) | | | | |
|--------------------|----------|--|------------|-----------------|--|--|
| CS | CS-mount | 9 1000µm aperture | | 25W Series | | |
| <u>Wavelength:</u> | | Y Option (wavelength tolerance) | | CS-808-025W-950 | | |
| 808 | 808nm | 5 | ±5 nm | | | |
| Power Options: | | <u>Z Option (additiona</u> | 30W Series | | | |
| 020W | 20W | 0 | none | CS-808-030W-950 | | |
| 025W | 25W | Please note: These are our standard product configurations. | | | | |
| 030W | 30W | Other options may be available, please inquire about any additional options that you may require when contacting our Sales Team. | | | | |

-(custom add-ons) Standard Product Configurations

20W Series CS-808-020W-950

Always handle diode lasers with extreme care to prevent electrostatic discharge,

the primary cause of unexpected diode failure. You can prevent ESD by always

wearing wrist straps, grounding all applicable work surfaces, and following extremely rigorous anti-static techniques when handling diode lasers.

Safety


Caution: Laser light emitted from any diode laser is invisible and may be harmful to the human eye. Avoid looking directly into the diode laser aperture when the device is in operation.

Note: The use of optical instruments with this product will increase eye hazard.

Operating Considerations

Operating the diode laser outside of its maximum ratings may cause device failure or a safety hazard. Power supplies used with the component must be employed such that the maximum peak optical power cannot be exceeded. CW diode lasers may be damaged by excessive drive current or switching transients. When using power supplies, the diode laser should be connected with the main power on and the output voltage at zero. The current should be increased slowly while monitoring the diode laser output power and the drive current. Device degradation accelerates with increased temperature, and therefore careful attention to minimize the case temperature is advised. A proper heat-sink for the diode laser on a thermal radiator will greatly enhance laser life.

ESD Caution





WARNING! Invisible laser radiation is emitted from devices as shown below



21 CFR 1040.10 Compliance

Because of the small size of these devices, each of the labels shown are attached to the individual shipping container. They are illustrated here to comply with 21 CFR 1040.10 as applicable under the Radiation Control for Health and Safety Act of 1968.

Axcel Photonics, Inc. 45 Bartlett Street, Marlborough, MA 01752 USA www.axcelphotonics.com